

2CL70-74 high voltage diodes adopt the designing of high reliable multiple mesa structure and silicon tube, molded in small volume and compact packaging surface by epoxy resin.

Features:

- Fast recovery
- Low forward on pressure, low leakage current
- Protection of avalanche breakdown
- Anti-impacting of discharging of CRT high voltage surge current
- Axial lead diode, could weld on tube pin
- Epoxy resin molded and can resist corrosion on its surface

Application:

- Television and FBT display
- Cathode ion generator, laser power supply
- neon lamp power supply, voltage multiplier assembly
- DC high voltage generator assembly

Unit:mm Cathode Mark Φ 3. 0 Φ 0. 6 Type 2CL70 2CL71 2CL72 2CL73 2CL74 A 8.0 10.0

MAX.RATED VALUE

Rated Value	Sign	Condition	2CL70	2CL71	2CL72	2CL73	2CL74	Unit
Peak Reverse Repetitive Voltage	V_{RRM}		6	8	10	12	14	kV
Average Forward Rectifier Current	I_{O}		5.0			mA		
Max. Irrepetitive Surge current	I_{FSM}	Ta= 25c rated load "half cycle" single phase, 50Hz	0.5			A		
Junction Temperature	Tj	half cycle sinewave peak voltage	120			С		
Ambient Humidity	Тс				100			С
Store Humidity	Tstg		-40—120			С		

Electric Characteristic

Rated Value	Sign	Condition	2CL70	2CL71	2CL72	2CL73	2CL74	Unit
Max. Forward Peak Voltage	V	$I_F=10mA$	20.0	25.0	30.0	37.5	42.0	V
Max. Reverse Recovery Time	trr	I _F =2mA I _R =4mA	0.1			μS		
Max. Reverse Leakage Current	I_{R1}	$V_R = V_{RRM}$, 25° c	2.0			μΑ		
Max. Reverse Leakage Current	I_{R2}	$V_R = V_{RRM}$, 100^0 c	5.0			μА		
Max. Junction Capacitor	Cj		2			pF		

2CL75,77 high voltage diodes adopt the designing of high reliable multiple mesa structure and silicon tube, molded in small volume and compact packaging surface by epoxy resin.

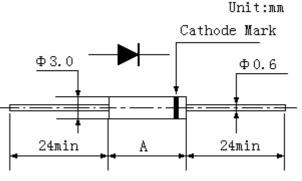
Features:

- Fast recovery
- Low forward on pressure, low leakage current
- Protection of avalanche breakdown
- Antiimpacting of discharging of CRT high voltage surge current
- Axial lead diode, could weld on tube pin
- Epoxy resin molded and can resist corrosion on its surface

Application:

- Television and FBT display
- Cathode ion generator, laser power supply
- neon lamp power supply, voltage multiplier assembly
- DC high voltage generator assembly

■ OUTLINE DRAWINGS



Type	2CL75	2CL77
A	12	2.0

MAX.RATED VALUE

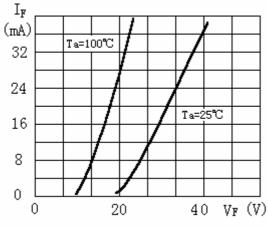
Rated Value	Sign	Condition	2CL75 2CL77		Unit
Peak Reverse Repetitive Voltage	V_{RRM}		16 20		kV
Average Forward Rectifier Current	I_{O}		5	mA	
Max. Irrepetitive Surge current	I_{FSM}	Ta=25°C rated load"half cycle" single phase 50Hz	0.5		
Junction Temperature	Tj	half cycle sinewave peak voltage	120		
Ambient Humidity	Тс		100		
Store Humidity	Tstg		-40-	С	

Electric Characteristic

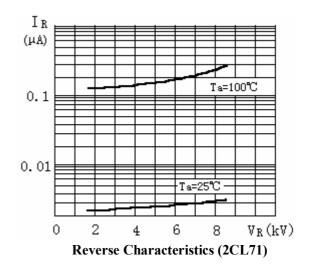
Rated Value	Sign	Condition	2CL75	2CL77	Unit
Max. Forward Peak Voltage	V	$I_F=10mA$	50.0 62.5		V
Max. Reverse Recovery Time	trr	I _F =2mA I _R =4mA	0	μS	
Max. Reverse Leakage Current	I_{R1}	$V_R=V_{RRM}$ 25	2	μА	
Max. Reverse Leakage Current	I_{R2}	$V_R = V_{RRM}$ 100	5	μА	
Max. Junction Capacitor	Cj			pF	

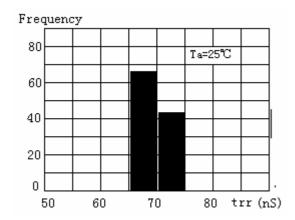


Characteristic Picture

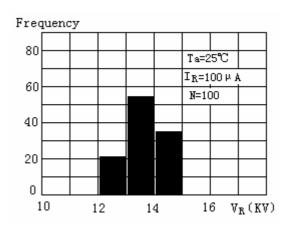


Forward Characteristics (2CL71)





Reverse Recovery Time Distribution (2CL71)



Avalanche Breakdowm Voltage Distribution (2CL71)

Reverse Recovery Time Basic Test Circuit

